2.5V Drive Nch MOS FET

2SK3541

Structure

Silicon N-channel MOSFET

Applications

Interfacing, switching (30V, 100mA)

Features

- 1) Low on-resistance.
- 2) Fast switching speed.
- 3) Low voltage drive (2.5V) makes this device ideal for portable equipment.
- 4) Drive circuits can be simple.
- 5) Parallel use is easy.

Packaging specifications

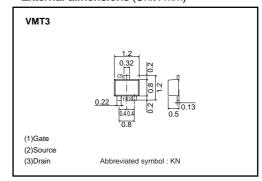
Туре	Package	Taping
	Code	T2L
	Basic ordering unit (pieces)	8000
2SK3541		0

●Absolute maximum ratings (Ta=25°C)

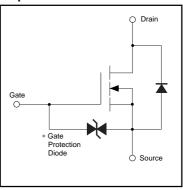
Parameter		Symbol	Limits	Unit		
Drain-source voltage		VDSS	30	V		
Gate-source voltage		Vgss	±20	V		
Dania accument	Continuous	ΙD	±100	mA		
Drain current	Pulsed	IDP*1	±400	mA		
Total power dissipation		Po*2	150	mW		
Channel temperature		Tch	150	°C		
Storage temperature	Tstg	-55 to +150	°C			

^{*1} Pw≤10μs, Duty cycle≤1%

●External dimensions (Unit: mm)



●Equivalent circuit



*A protection diode is included between the gate and the source terminals to protect the diode against static electricity when the product is in use. Use a protection circuit when the fixed voltages are exceeded.

^{*2} With each pin mounted on the recommended lands.

●Electrical characteristics (Ta=25°C)

Parameter	Symbol	Min.	Тур.	Max.	Unit	Conditions
Gate-source leakage	lgss	-	-	±1	μΑ	Vgs=±20V, Vps=0V
Drain-source breakdown voltage	V _{(BR)DSS}	30	_	_	V	In=10μA, Vgs=0V
Zero gate voltage drain current	IDSS	_	_	1.0	μΑ	Vps=30V, Vgs=0V
Gate threshold voltage	VGS(th)	0.8	_	1.5	V	V _D S=3V, I _D =100μA
Static drain-source on-state	RDS(on)	-	5	8	Ω	In=10mA, Vgs=4V
resistance	RDS(on)	-	7	13	Ω	In=1mA, Vgs=2.5V
Forward transfer admittance	Yfs	20	-	_	mS	In=10mA, Vns=3V
Input capacitance	Ciss	-	13	_	pF	V _{DS} =5V
Output capacitance	Coss	-	9	_	pF	Vgs=0V
Reverse transfer capacitance	Crss	_	4	_	pF	f=1MHz
Turn-on delay time	td(on)	_	15	_	ns	I _D =10mA, V _{DD} ≒5V
Rise time	tr	-	35	_	ns	V _G S=5V
Turn-off delay time	td(off)	-	80	_	ns	RL=500Ω
Fall time	tf	-	80	-	ns	R _G =10Ω

•Electrical characteristic curves

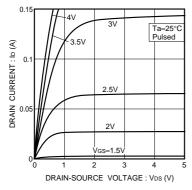


Fig.1 Typical output characteristics

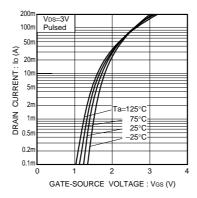


Fig.2 Typical transfer characteristics

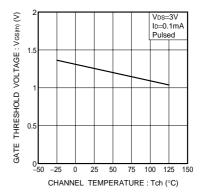


Fig.3 Gate threshold voltage vs. channel temperature

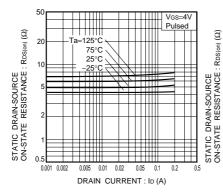


Fig.4 Static drain-source on-state resistance vs. drain current (I)

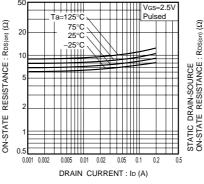


Fig.5 Static drain-source on-state resistance vs. drain current (II)

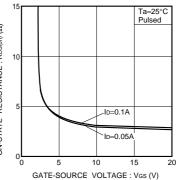


Fig.6 Static drain-source on-state resistance vs. gate-source voltage

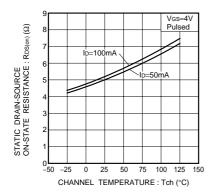


Fig.7 Static drain-source on-state resistance vs. channel temperature

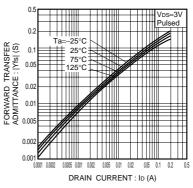


Fig.8 Forward transfer admittance vs. drain current

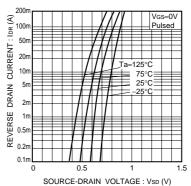


Fig.9 Reverse drain current vs. source-drain voltage (I)

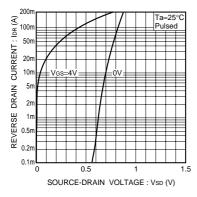


Fig.10 Reverse drain current vs. source-drain voltage (II)

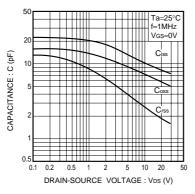


Fig.11 Typical capacitance vs. drain-source voltage

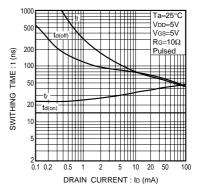


Fig.12 Switching characteristics (See Figures 13 and 14 for the measurement circuit and resultant waveforms)

•Switching characteristics measurement circuit

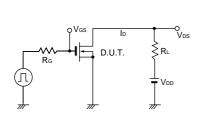


Fig.13 Switching time measurement circuit

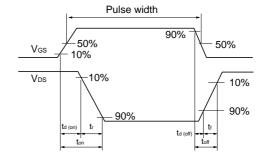


Fig.14 Switching time waveforms

Notes

- 1) The information contained herein is subject to change without notice.
- Before you use our Products, please contact our sales representative and verify the latest specifications:
- 3) Although ROHM is continuously working to improve product reliability and quality, semiconductors can break down and malfunction due to various factors. Therefore, in order to prevent personal injury or fire arising from failure, please take safety measures such as complying with the derating characteristics, implementing redundant and fire prevention designs, and utilizing backups and fail-safe procedures. ROHM shall have no responsibility for any damages arising out of the use of our Poducts beyond the rating specified by ROHM
- 4) Examples of application circuits, circuit constants and any other information contained herein are provided only to illustrate the standard usage and operations of the Products. The peripheral conditions must be taken into account when designing circuits for mass production.
- 5) The technical information specified herein is intended only to show the typical functions of and examples of application circuits for the Products. ROHM does not grant you, explicitly or implicitly, any license to use or exercise intellectual property or other rights held by ROHM or any other parties. ROHM shall have no responsibility whatsoever for any dispute arising out of the use of such technical information.
- 6) The Products are intended for use in general electronic equipment (i.e. AV/OA devices, communication, consumer systems, gaming/entertainment sets) as well as the applications indicated in this document.
- 7) The Products specified in this document are not designed to be radiation tolerant.
- 8) For use of our Products in applications requiring a high degree of reliability (as exemplified below), please contact and consult with a ROHM representative: transportation equipment (i.e. cars, ships, trains), primary communication equipment, traffic lights, fire/crime prevention, safety equipment, medical systems, servers, solar cells, and power transmission systems.
- 9) Do not use our Products in applications requiring extremely high reliability, such as aerospace equipment, nuclear power control systems, and submarine repeaters.
- 10) ROHM shall have no responsibility for any damages or injury arising from non-compliance with the recommended usage conditions and specifications contained herein.
- 11) ROHM has used reasonable care to ensur the accuracy of the information contained in this document. However, ROHM does not warrants that such information is error-free, and ROHM shall have no responsibility for any damages arising from any inaccuracy or misprint of such information.
- 12) Please use the Products in accordance with any applicable environmental laws and regulations, such as the RoHS Directive. For more details, including RoHS compatibility, please contact a ROHM sales office. ROHM shall have no responsibility for any damages or losses resulting non-compliance with any applicable laws or regulations.
- 13) When providing our Products and technologies contained in this document to other countries, you must abide by the procedures and provisions stipulated in all applicable export laws and regulations, including without limitation the US Export Administration Regulations and the Foreign Exchange and Foreign Trade Act.
- 14) This document, in part or in whole, may not be reprinted or reproduced without prior consent of ROHM.



Thank you for your accessing to ROHM product informations. More detail product informations and catalogs are available, please contact us.

ROHM Customer Support System

http://www.rohm.com/contact/