

COMPACT HIGH POWER RELAY 1 POLE - 40A (For Automotive Applications)

FBR53-HW Series

■ FEATURES

- Small 40A relay
- High temperature grade (-40°C to 125°C)
- Contact arrangement Form U (form A)
- Surface mount compatible (reflow capability)
- Inrush current 80A
- Coil wire temperature class: H



■ PARTNUMBER INFORMATION

	FBR53	N	D12	-	Υ	-	HW
[Example]	(a)	(b)	(c)		(d)		(e)

(a)	Relay type	FBR53	: FBR53 Series
(b)	Enclosure	N	: Plastic sealed type
(c)	Coil rated voltage	D12	: 912 VDC Coil rating table at page 3
(d)	Contact material	Υ	: Silver-tin oxide
(e)	Contact rating	HW	: 40A

Actual marking does not carry the type name: "FBR"

E.g.: Ordering code: FBR53ND12-Y-HW Actual marking: 53ND12-Y-HW

1

FBR53-HW SERIES

■ SPECIFICATION

Item			FBR53-HW		
Contact Data	Configuration		Form U		
	Material		Silver-tin oxide (AgSnO ₂)		
	Voltage drop		Max. 100 mV at 1A, at 12V open contact voltage Average 1.2mΩ at 7A, 12VDC		
	Contact rating		40A , 14VDC (resistive load)		
	Max. carrying current		40A		
	Max. inrush current		80A inrush		
	Min. switching load *		6 VDC, 1A		
Life	Mechanical		Min. 10 x 10 ⁶ operations (without contact load)		
	Electrical		Min. 100 x 10 ³ operations (14VDC, 40A resistive load)		
Coil Data	Rated power		860 mW		
	Operate power		310 mW		
	Operating temperature range		-40 °C to +125 °C (no frost)		
	Coil wire temperature class		Н		
Timing Data	Operate (at nominal voltage)		Max. 10 ms		
	Release (at nominal voltage)		Max. 10 ms (no diode)		
Insulation	Resistance (initial)		Min. 100 M Ω		
	Dielectric strength	Open contacts	500 VAC (50/60 Hz) 1min.		
		Contacts to coil	500 VAC (50/60 Hz) 1min.		
Other		Misoperation	10 to 55Hz double amplitude 1.5mm, direction X, Y, Z		
	Vibration resistance	Endurance	10 to 100Hz double amplitude 1.5mm, direction X, Y, Z No damage (mechanical and electrical) after test. Coil energizing: 1 hr each direction, Coil not energized: 1 hr each direction		
		Misoperation	100m/s² (11ms), direction X, Y, Z		
	Shock	Endurance	1,000m/s² (11ms), direction X, Y, Z, each 6 shocks No damage (mechanical and electrical) after test. Coil energizing: 3 shocks Coil not energized: 3 shocks, total 36 shocks		
	Terminal	Solderability	At 270 ± 10°C for 3 ± 0.5sec.		
	ופוווווומו	Strength	9.8N (1 Kgf) Pull force, longitudinal during 10 sec.		
	Weight		Approximately 6 g		
	Sealing		Plastic sealed cat III		

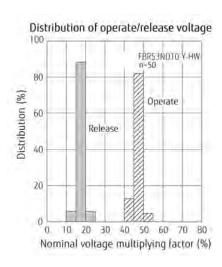
^{*} Minimum switching loads mentioned above are reference values. Please perform the confirmation test with actual load before production since reference values may vary according to switching frequencies, environmental conditions and expected reliability levels.

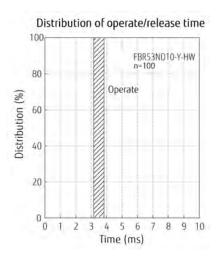
■ COIL RATING

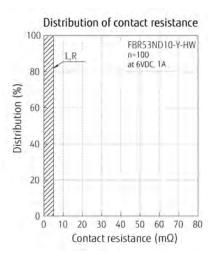
Coil Code	Rated Coil Voltage (VDC)	Coil Resistance +/- 10% (Ohm)	Must Operate Voltage (VDC) *	Must Release Voltage (VDC) *
D09	9	94	5.4	0.7
			7.7 (at 125 °C)	1.0 (at 125 °C)
D10	10	117	6.3	0.8
			9 (at 125 °C)	1.2 (at 125 °C)
D12	12	167	7.3	1.0
			10.4 (at 125 °C)	1.5 (at 125 ℃)

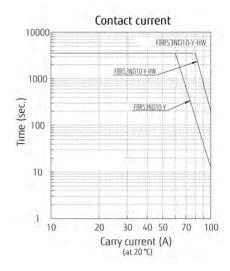
Note: All values in the table are valid for 20°C and zero contact current, unless otherwise indicated.

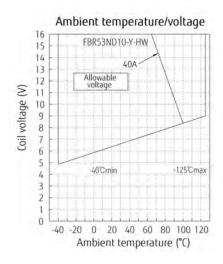
■ CHARACTERISTIC DATA

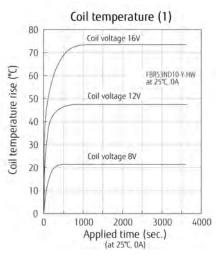






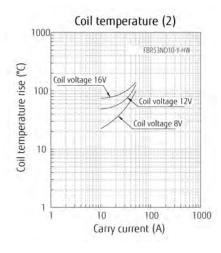


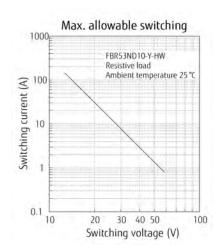




^{*} Specified operate values are valid for pulse wave voltage.

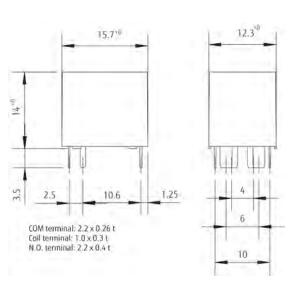
FBR53-HW SERIES



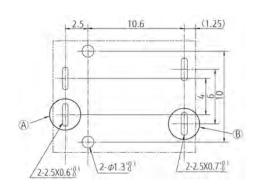


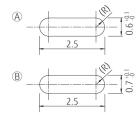
DIMENSIONS

Dimensions

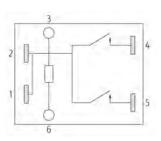


PC board mounting hole layout (BOTTOM VIEW)

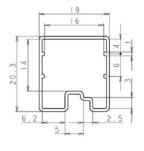




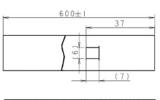
Schematics (BOTTOM VIEW)

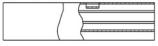


Tube carrier (pokayoke)











Unit: mm

RoHS Compliance and Lead Free Information

1. General Information

- All automotive relays produced by Fujitsu Components are compliant with RoHS directive 2002/95EC including amendments.
- Cadmium as used in electrical contacts is exempted from the RoHS directives on October 21st, 2005.
 (Amendment to Directive 2002/95/EC)
- All of our automotive relays are lead-free.
- Lead free solder plating on relay terminals is Sn-3.0Ag-0.5Cu, unless otherwise specified.
 This material has been verified to be compatible with PbSn assembly process.

2. Recommended Lead Free Solder Profile

• Recommended solder Sn-3.0Ag-0.5Cu.

Flow Solder condition:

Pre-heating: maximum 120°C Soldering: dip within 5 sec. at 260°C solder bath

Solder by Soldering Iron:

Soldering Iron

Temperature: maximum 360°C Duration: maximum 3 sec.

We highly recommend that you confirm your actual solder conditions

3. Moisture Sensitivity

• Moisture Sensitivity Level standard is not applicable to electromechanical relays, unless otherwise indicated.

4. Tin Whiskers

• Dipped SnAgCu solder is known as presenting a low risk to tin whisker development. No considerable length whisker was found by our in house test.

FBR53-HW SERIES

Fujitsu Components International Headquarter Offices

Japan

Fujitsu Component Limited Gotanda-Chuo Building 3-5, Higashigotanda 2-chome, Shinagawa-ku Tokyo 141, Japan

Tel: (81-3) 5449-7010 Fax: (81-3) 5449-2626

Email: promothq@ft.ed.fujitsu.com Web: www.fcl.fujitsu.com

North and South America

Fujitsu Components America, Inc. 250 E. Caribbean Drive Sunnyvale, CA 94089 U.S.A. Tel: (1-408) 745-4900 Fax: (1-408) 745-4970

Email: components@us.fujitsu.com Web: http://us.fujitsu.com/components Europe

Fujitsu Components Europe B.V. Diamantlaan 25 2132 WV Hoofddorp Netherlands Tel: (31-23) 5560910 Fax: (31-23) 5560950 Email: info@fceu.fujitsu.com Web: emea.fujitsu.com/components/

Asia Pacific

Fujitsu Components Asia Ltd. 102E Pasir Panjang Road #01-01 Citilink Warehouse Complex Singapore 118529 Tel: (65) 6375-8560

Fax: (65) 6273-3021 Email: fcal@fcal.fujitsu.com

Web: http://www.fujitsu.com/sg/services/micro/components/

©2013 Fujitsu Components Europe B.V. All rights reserved. All trademarks or registered trademarks are the property of their respective owners.

The contents, data and information in this datasheet are provided by Fujitsu Component Ltd. as a service only to its user and only for general information purposes.

The use of the contents, data and information provided in this datasheet is at the users' own risk.

Fujitsu has assembled this datasheet with care and will endeavor to keep the contents, data and information correct, accurate, comprehensive, complete and up to date.

Fujitsu Components Europe B.V. and affiliated companies do however not accept any responsibility or liability on their behalf, nor on behalf of its employees, for any loss or damage, direct, indirect or consequential, with respect to this datasheet, its contents, data, and information and related graphics and the correctness, reliability, accuracy, comprehensiveness, usefulness, availability and completeness thereof.

Nor do Fujitsu Components Europe B.V. and affiliated companies accept on their behalf, nor on behalf of its employees, any responsibility or liability for any representation or warrant of any kind, express or implied, including warranties of any kind for merchantability or fitness for particular use, with respect to these datasheets, its contents, data, information and related graphics and the correctness, reliability, accuracy, comprehensiveness, usefulness, availability and completeness thereof. Rev. July 26, 2013